

BFC EVO

h

An adjustable chamber adapted to all bakehouse sizes and production volumes



RETARDER-PROOFERS

MADE IN FRANCE

BFC EVO is a retarder-proofer that can be customised according to the configuration of your production laboratory. It can speed up the dough rising process, slow it down or even retard it for a set period of time, all while providing exactly the conditions your dough requires. Its available temperatures range from -7° C to $+35^{\circ}$ C (+40°C with the Heat+ option).

With its SENSITIV'2 touchscreen control panel, BFC EVO adapts to the working habits of all bakers and guarantees consistent production.

It is suitable for a large variety of doughs, including bread doughs (white, special or traditional French bread), brioches, leavened doughs, pizza dough and Danish pastry dough.





A chamber that ensures homogeneous proofing

The indirect airflow system and the humidity sensor work together to guarantee **a stable**, **consistent ambient temperature**. The ventilation speed is regulated throughout the proofing cycle by the touchscreen control panel to **protect the dough from drying out**.

A chamber suited to your working habits

Direct fermentation for accelerated production.

The **BFE EVO** final proofer is recommended for **use with direct fermentation**, as it accelerates the proofing step by reaching a setpoint temperature (30-40°C) very quickly.

Bulk fermentation: ideal for the Paneotrad process, for organisational flexibility. The dough is available when needed.

Slow proofing for better preservation and flavour development.

Controlled proofing with retarding to limit night work.

Pre-proofing with retarding to quickly respond to unexpected demand (just-in-time production).

A chamber suited to your bakehouse

The length and depth of the custom-made chamber can be adjusted by increments of 200 mm. **The door is reversible** and can be positioned on the front or the side. Depending on the model, the evaporator is attached, as desired, to one of the three side walls, the **ideal configuration for spaces with low ceilings.** The door hinges are raised to adapt to all kinds of floor surfaces. **BFC EVO** can also be connected to a refrigeration system, enabling it to adapt costeffectively to all bakehouse configurations. For baking laboratories that do not have particularly high luminosity, the chamber is equipped with LED lighting.









BFC EVO guarantees homogeneous proofing for all bakery productions

A robust and user-friendly chamber

Homogeneous proofing:

Insulated with panels 60 mm thick. Stainless steel insulated floor (optional).

Stable ambient temperature guaranteed: Automatic adjustment of the ventilation speed.

Durable, robust construction:

304 stainless steel interior finish.

Evaporator treated with cataphoresis for greater resistance to corrosion

Stainless steel interior protection rails to protect from rack impacts. Exterior protection rails as an option.

Touchscreen with safety glass, protected by a bumper.



Optimal use in both summer and winter (ambient temperatures up to 43°C):

Tropicalised unit as standard.



User-friendly: Ergonomic handles for easy door opening. Pivot hinge system for easy loading.





Base plates engineered to prevent any contact of the panels with water.



Section of the second

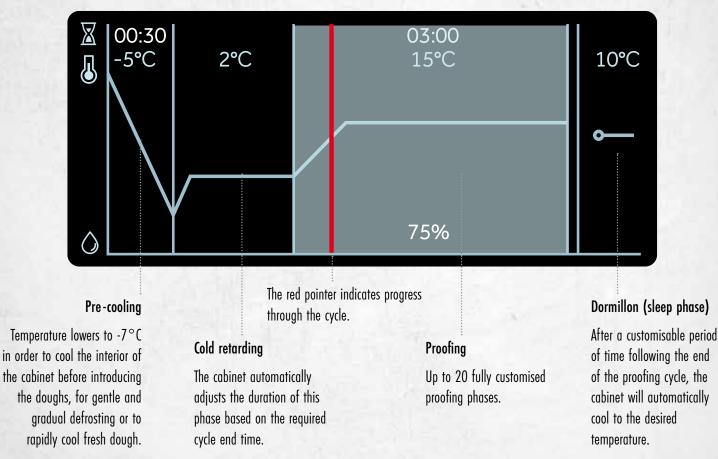
Work in complete safety with BFC EVO

Our commitment to safety goes beyond self-certification, as we have our equipment audited by an independent external body.



Fast and intuitive touchscreen control panel

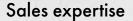
The equipment has a **manual mode** and a **programme mode**. In programme mode, the **SENSITIV'2** control panel is used to **create and save** proofing programmes.



All useful information can be seen at a glance on the 7" display.

Each cell has its own touchscreen control, simplifying access to information and limiting losses in the event of a malfunction. The temperature and duration of the current cycle are **permanently displayed** on the standby screen.

Our experts at your service



Our sales and installation teams can help you decide on the best equipment and layout for your production process and offer support at every stage of your project.





Business expertise

At our head office in Holtzheim, France, we have a 320 m² showroom and laboratory where you can come and try out our equipment in line with your own production processes. Contact us to arrange a visit.

Wherever you are in the world, we can arrange for our master bakers to visit your premises and train you on our machines.

Technical expertise

Our equipment is covered by the manufacturer's warranty from the moment of delivery. To optimise the service life of your equipment and avoid costly downtime, you can also take out a maintenance contract and/or an extended warranty.

The technicians at our dealerships and distributors receive regular training so they are fully qualified to keep your equipment in good working order. Our dealers and distributors have access to an online platform where they can consult technical documentation and order spares from a catalogue of around 5000 original parts, which ship within 24 to 48 hours.

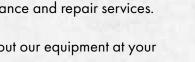
Exclusive dealerships near you

Our network of 32 dealerships and 45 service centres covers the whole of France, so we are able to provide support 7 days a week, 365 days a year, whether that's advice on choosing equipment or designing a shop or bakehouse, or technical assistance and repair services.


You can also try out our equipment at your nearest showroom.

Our dealers can offer support at all stages of your project, whether you're opening a brandnew bakery & pastry shop or simply looking to invest in new equipment.





45 service centres



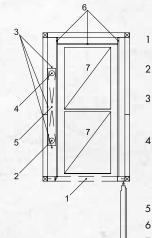
BFC EVO and BFE EVO technical data

	BFC EVO	BFE EVO
Chamber use		
Standard	•	- 3 5
Paneotrad	0	
Dual mode (Standard + Paneotrad) (1)	€	
Heat+	€	
proofer	(Co. 1)	•
Control panel type		
SENSITIV'2 Proofing touch control with electronic hygrostat	•	•
Interior/exterior finish		
304 stainless steel interior and PVC exterior	•	•
304 stainless steel interior and exterior	€	€
Stainless steel interior protections	•	
Aluminium exterior protections	€	€
Floor		
Without walk-in floor	1	•
With stainless steel insulated floor + access ramp	€	€
Construction		
Tunnel	€	€
Ergonomics and safety		
Temperature reminder	€	€
Door close	€	€
Lighting	•	•
Type of refrigerant		
R448A	·	1.1
Refrigeration unit		
Tropicalised, < 8 m	•	1.1.23
Reinforced tropicalised, > 8-20 m <	€	· · · ·
Silent, < 8 m	ŧ	
Reinforced silent, > 8-20 m <	€	1.1
Without refrigeration unit	0	-
Compatibility with central system: O_2 - refrigeration - glycol water	Contact us	
Connection voltage		
400V (3 Ph + N + Gr) 50-60 Hz	•	•

	800	1000			
	1	2			
(kW)	2	2.5			
depending on the version	1 - 2	1 - 2			
(°C)	50	50			
(mm)	1970	1970			
(mm)	770	970			
(mm)	110	110			
Cold connection Ø evaporator					
(″)	3/8	3/8			
(″)	5/8	5/8			
	depending on the version (°C) (mm) (mm) (mm)	1 (kW) depending on the version (°C) 50 (mm) 1970 (mm) 770 (mm) 110			

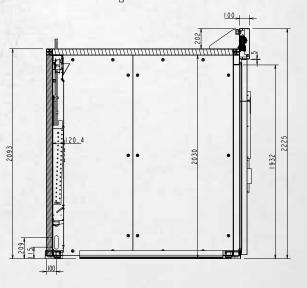
*800 - 1000 evaporator units made of 304 stainless steel: the ventilation function and the heat, cold and humidity production functions are combined in the evaporator unit.

Touchscreen control panel: located on the door, includes all the controls necessary for effectively managing and monitoring the chamber's operation. Each cell requires a separate, protected supply.



1 - Power supply 400V 3 Ph + N + Gr

- 2 Electrical supply for the evaporator unit
- 3 Example of water drainage via a PVC tube (Ø 32, from 0 to 0.2 m from the floor)
- 4 Water inlet in polyurethane tube (Ø 12, at 2.2 m from the floor, 1 single inlet is sufficient for up to 3 cells, refrigeration tube diameter varies by unit)
- 5 Evaporator unit
- 6 Stainless steel rails
- 7 Racks



(1) Allows for cold retarding

Dimensions

BFC evo chamber height with remote unit/BFE evo*	(mm)	2225
BFC evo chamber height with mounted unit	(mm)	Contact us
Minimum door clearance height	(mm)	1905
The depth and the length can be increased by increments of	200 mm.	

* Add 26 mm to the total height with the insulated floor option. The height of the chamber is 2251 mm for remote units.

o: Free option



BONGARD is a French company that has been manufacturing bakery equipment since 1922. We have established a network of exclusive dealers who provide commercial and technical services throughout France and in the French overseas departments and territories. All dealers receive regular training on all our product ranges.

We also have distributors in more than 140 countries around the world.

To find a distributor near you, please go to: https://www.bongard.fr/en/distributor/





Follow us: f 💿 🕞 in Bongard.bakery

BONGARD

32 rue de Wolfisheim - 67810 HOLTZHEIM (France) - Tel. +33 3 88 78 00 23 - www.bongard.fr - bongard@bongard.fr

an Ali Group Company